


Epigenetics
Unravel the Code
Within the Code



SOLUTIONS FOR SCREENING EPIGENETIC REGULATORS

Leading Innovation in Detection of Epigenetic Changes

Epigenetics is the structural adaptation of chromosomal regions to register, signal or perpetuate altered activity states. Alterations to chromatin via direct DNA modification (e.g., methylation) or post-translational modification (PTM) of histones (e.g., acetylation, methylation, and ubiquitination) affect gene transcription. To date, acetylation/deacetylation of histone lysine residues, and methylation of DNA have proven to be of greatest clinical significance amongst epigenetic modifications. Recent approval of anti-cancer drugs such as Vorinostat and Decitabine, which target Histone Deacetylases (HDACs) and DNA Methyltransferases (DNMTs), respectively, are evidence that reprogramming gene expression on an epigenetic level holds great clinical promise. Drugs targeting critical PTM-regulating enzymes continue to populate pharma development pipelines.

Complete Toolbox for Epigenetics Research

ISOLATE

BIOARRAYTM Methylated DNA IP Kit EPIXTRACT® DNA Isolation Kits EPIXTRACT® Nuclear Protein Isolation Kits EPIXTRACT® Total Histone Extract Kits POLYSUMO-QAPTURE® Kit SUMO-QAPTURE-T® Kit UBIQAPTURE®-Q Kit

MODIFY

Auto-ubiquitinylation Kit

BIOARRAYTM Methylation Kits
Express DNA Methylation Kits
NEDDylation Kit
SUMOylation Kit
Ubiquitin Activating Kit
Ubiquitinylation Kit
Ubiquitin Conjugating Kit (HeLa Lysate-based)

DETECT

Acetyltransferase Activity Kits
Antibodies for Epigenetic Modifications
BIOPANEL® Methylation Detection Panels
DNMT Colorimetric Drug Discovery Kit
ELISAs for 5-mC and 5-hmC methylation
FLUOR DE LYS®, COLOR DE LYS®, CHEMILUM DE LYS®
HDAC Assays
Methyltransferase Activity Kits

DNA Modifications

5-hmC DNA Methylation

5-mC DNA Methylation

5-Methylcytosine DNA ELISA Kit Blood & Tissue DNA Methylation Kit BIOARRAY™ Methylated DNA IP Kit BIOPANEL® DNA Methylation Detection Kit for hPSCs DNMT Colorimetric Drug Discovery Kit Express DNA Methylation Kit

Demethylation

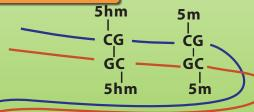
LSD1 Fluorometric Drug Discovery Kit LSD1 Active Enzyme

Acetylation

Acetyltransferase Activity Assays p300/CBP Inhibitors, Activators, and Antibodies

5-Hydroxymethylcytosine DNA ELISA Kit

BIOARRAY[™] 5-hmC Methylation Kit



Ubiquitinylation

UBIQAPTURE®-Q Kit Diglycyl Lysine Monoclonal Antibody (GX41) In vitro Ubiquitinylation Kit

Mono- & Polyubiquitinylation Antibodies

Phosphorylation

Phospho-specific Histone Antibodies Aurora Kinase Active Enzymes & Inhibitors

Histone Post-translational Modifications

Methylation

Methyltransferase Activity Assays CARM1, PRMT, and SET7/9 Active Enzymes Mono- & Tri-methyl-specific Histone Antibodies Sinefungin

Deacetylation

CHEMILUM DE LYS® HDAC & Sirtuin Assays COLOR DE LYS® HDAC & Sirtuin Assay FLUOR DE LYS® HDAC & Sirtuin Assays HDAC Antibodies Resveratrol Tubacin

SUMOylation

SUMO & POLYSUMO-QAPTURE® Kits SUMO-QAPTURE-T® Kits In vitro SUMOylation Kit SUMO-1, -2 & -2/3 Antibodies

EFFICIENT EXTRACTION UPSTREAM FOR EASIER DETECTION DOWNSTREAM

Enzo Life Sciences has been a leader in the epigenetics market, providing solutions for epigenetics analyses ranging from enzymes, modification activity and quantification assays, and epigenetics-related small molecules. Our EPIXTRACT® Kits enable rapid isolation from a wide variety of sample types.

- Guarantee reproducible, high yield of histones, nuclear proteins and circulating DNA
- Rapid, reliable sample isolation for downstream epigenetics applications

	EPIXTRACT® Total Histone Extraction Kit		EPIXTRACT® Nuclear Protein Isolation Kit		EPIXTRACT® DNA Isolation Kit for Plasma/Serum
PRODUCT #	ENZ-45013 (High-Throughput)	ENZ-45014	ENZ-45015 (Nucleic Acid-Free)	ENZ-45016	ENZ-45018
Size	2 x 96 Reactions	100 Reactions	100 Reactions	50 or 100 Reactions	50 or 100 Reactions
Sample	Cells	Cells/Tissue	Cells/Tissue	Cells/Tissue	Plasma/Serum
Format	96 Wells	Tube	Tube	Tube	Spin Column
Processing Time	1 Hour	1 Hour	1 Hour	< 1 Hour	< 15 Minutes

ENSURE ACCURACY IN ANALYSIS OF DNA METHYLATION

Convenient Kits for Sample Conversion and Detection

DNA methylation can alter gene expression, cell differentiation and often results in unidirectional changes to genomic DNA. Because DNA methylation is involved in many processes, abnormalities in methylation patterns can lead to disease. Expanding our expertise in epigenetic modification analysis, Enzo Life Sciences now offers a portfolio of products that enable detection of DNA methylation.

High-efficiency Conversion of 5-mC and 5-hmC DNA for the Truest Downstream Analysis

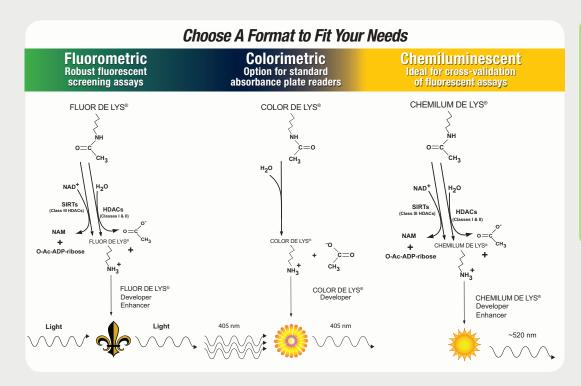
- Conversion allows for resolution of single nucleotide information
- Kits provide high conversion rates without the introduction of DNA damage
- Converted output sample suitable for detection by bisulfite sequencing, methylation-specific PCR, high-resolution melting curve analysis, microarray-based approaches, and next-generation sequencing

С	5-mC	5-hmC
NH ₂ N N N	NH ₂ N N H	OH NH ₂ N N H

	DNA	Only	Blood, Tissue, FFPE, DNA		DNA Only
	Methyl	ss DNA lation Kit 45002, -45003)	Blood & Tissue DNA Methylation Kit (ENZ-45004)		BIOARRAY™ 5-hmC Methylation Kit (ENZ-45011)
Target & Modification	_	-mC Modification	5-mC Bisulfite Modification		5-hmC β-Glucosyltransferase Protection
Format	Spin Column	96 Wells	Spin Column	96 Wells	Spin Column
Elution Volume	≥ 10 µl	≥ 15 µl	≥ 10 µl	≥ 15 µl	≥ 6 µl
Conversion Efficiency	> 99.5%		> 99.5%		*Enzymatic Efficiency ~100%
Processing Time	1.5 Hours		4 Hours		6-8 Hours
Input	100 pg – 2 μg of DNA		≥ 50 pg DNA, ≥ 10 Cells, Blood, Tissue, FFPE		100 ng - 500 ng DNA

CONVENIENT SCREENING FORMATS FROM...

For over a decade, the FLUOR DE LYS® deacetylase assay platform has revolutionized assay of HDAC & Sirtuin enzyme activity, freeing researchers from cumbersome protocols required with radio-labeled or other modified histone-based methods. Our high-quality assays utilize patented substrate/developer chemistry in combination with high-activity, high-purity enzymes, to deliver more high quality hits. Broad class HDAC/Sirtuin screening assays are available in chemiluminescent, fluorescent, and colorimetric formats.



Flexible HDAC & Sirtuin Assays

- Non-radioactive, homogeneous, HTS compatible formats
- Green & chemiluminescent assays available to minimize interference
- Assay all HDAC classes from multiple sources
- High-activity, in-house manufactured control enzymes

CHEMILUM DE LYS® HDAC/SIRT Chemiluminescent Drug Discovery Kit (BML-AK532)

All the Benefits of Chemiluminescent Detection Without the Side Effects

- High-specificity assay eliminates false positives or negatives (see table)
- Superior signal-to-noise ratio with no interference from cell extract detergents
- · Consistent results from validated systems

Eliminate False HDAC/SIRT Screening Hits with CHEMILUM DE LYS®

		Competitor HDAC Assays		S
	CHEMILUM DE LYS®	Luciferase-Based Chemiluminescent Assay	Colorimetric Assay	Fluorometric Assay
No Artifactual Activation by Resveratrol	~	>		
Resistant to Protease Inhibitors	~		>	\
Resistant to Kinase Inhibitors	~		>	>

DEMETHYLATION		
PRODUCT NAME	PRODUCT #	SIZE
LSD1 Fluorometric/Colorimetric Drug Discovery Assay	BML-AK544	96 Reactions

ACETYLTRANSFERASE/METHYLTRANSFERASE ACTIVITY ASSAYS			
PRODUCT NAME	PRODUCT #	SIZE	
Acetyltransferase Activity Kit	ADI-907-026	96 Wells	
Methyltransferase Activity Kit	ADI-907-025	96 Wells	
Methyltransferase HT Activity Kit	ADI-907-032	96 Wells	

THE PIONEER IN NON-RADIOACTIVE HDAC & SIRTUIN ASSAYS

BIOPANEL® DNA Methylation Detection Kit for Human Pluripotent Stem Cells (ENZ-45007, -45008, -45009, -45010)

Real-Time PCR-Based Methylation Detection

- No need for bisulfite conversion
- Determine % methylation of specific regions in less than 5 hours
- Identifies region-specific DNA methylation in RAB25, NANOG, PTPN6, MGMT, GBP3, and LYST gene promoters

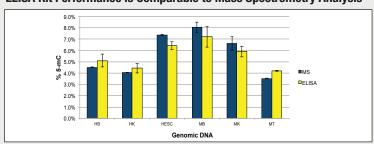
RELATED PRODUCT			
PRODUCT NAME	PRODUCT #		
BIOARRAY™ Methylated DNA IP Kit	ENZ-45012		
Universal DNA Methylated Standard (human)	ENZ-45005		
Universal DNA Methylated Standard (mouse)	ENZ-45006		

5-Methylcytosine DNA ELISA Kit (ADI-900-224)

ELISA-Based Methylation Detection

- Accurately quantitate 5-mC in any DNA sample in less than 3 hours
- · Ideal for high-throughput analysis

ELISA Kit Performance is Comparable to Mass Spectrometry Analysis



The 5-hmC DNA ELISA Kit (ADI-900-225) quantifies 5-hmC in numerous DNA samples with close correlation to LC-MS/MS-MRM analysis. DNA samples include: brain, kidney, liver, thymus, human embryonic stem cells and two carcinoma samples.

RELATED PRODUCT	
PRODUCT NAME	PRODUCT #
5-Hydroxymethylcytosine DNA ELISA Kit	ADI-900-225

BENCHMARK AGAINST KNOWN EPIGENETIC MODULATORS

Epigenetics Compound Library (BML-2836)

The SCREEN-WELL® Epigenetics Library is a curated set of compounds with defined activity against epigenetic modulating enzymes. It is a convenient tool for use with HDAC & Sirtuin drug discovery kits:

- Contains 43 compounds with defined activity against lysine-modifying enzymes and DNA methylation inhibitors
- Available in 100 μL and 500 μL formats, dissolved in DMSO
- Includes a variety of structurally and mechanistically different compound classes targeting HDACs, SIRTs, HATs, HMTs, DNMTs, and Lysine demethylases

SELECT HDAC/SIRT REGULATING COMPOUNDS			
PRODUCT NAME ACTIVITY PRODUCT			
BML-281	HDAC6 Inhibitor	BML-GR361	
Butein	SIRT1 Activator	ALX-350-246	
Niltubacin	Negative Control for Tubacin	BML-GR363	
Parthenolide	HDAC1 Inhibitor	BML-T113	
Phenylbutyrate sodium	Weak HDAC Inhibitor	BML-El320	
Piceatannol	SIRT1 Activator	ALX-270-202	
Resveratrol	SIRT1 Activator	BML-FR104	
Trichostatin A	HDAC Inhibitor	BML-GR309	
Tubacin	HDAC6 Inhibitor	BML-GR362	

DETECT EPIGENETIC MODIFICATIONS

Enzo offers a variety of high-quality antibodies specific for epigenetic modifications, including histone- and lysine-directed acetylation, phosphorylation, ubiquitination and DNA methylation. We also offer antibodies for detection and isolation of specific HATs, HDACs, and Sirtuins.

Acetylation

Acetylated Lysine, pAb Acetylated Lysine, pAb (affinity purified) Histone H3 [K9-Acetyl], pAb

Phosphorylation

Histone H2AX [pSer139], mAb (9F3) Histone H3 [pSer10], pAb Histone H3 [pSer28], pAb

Methylation

Methylated Lysine, pAb Dimethyl-Lysine, pAb Dimethyl-Lysine, pAb (affinity purified) Histone H3 [K9-dimethyl], pAb Histone H3 [K9-trimethyl], mAb (6F12-H4)

DNA Methylation

Dnmt1, mAb Dnmt3a, mAb Dnmt3b, mAb 5-Methylcytosine, mAb (10G4) 5-Hydroxymethylcytosine, pAb

Ubiquitinylation

Mono- and circulating DNA, mAb (FK2)

The gold standard antibody for detection of ubiquitinylated proteins is also available as HRP, Biotin, Fluorescein conjugates. Diglyclyl Lysine, mAb (GX41)

SUMOylation

SUMO-1, -2 or -2/3, pAb SENP6, pAb Sp100, pAb

You may also be interested in:













Global Headquarters ENZO LIFE SCIENCES, INC.

10 Executive Blvd. Farmingdale, NY 11735 Ph: 800.942.0430

Fax: 631.694.7501 info-usa@enzolifesciences.com

European Sales Office ENZO LIFE SCIENCES (ELS) AG

Industriestrasse 17 CH-4415 Lausen, Switzerland Ph: +41 61 926 8989

Fax: +41 61 926 8979 info-eu@enzolifesciences.com

LOCAL EUROPEAN OFFICES

Belgium & Luxembourg

Enzo Life Sciences BVBA Frankrijklei 33 – Bus 31 BE-2000 Antwerpen Belgium

Ph: +32 3 466 0420 Fax: +32 3 808 7033 info-be@enzolifesciences.com

France

Enzo Life Sciences (ELS) AG Branch Office Lyon 13, avenue Albert Einstein, F-69100 Villeurbanne, France Ph: +33 472 440 655 Fax: +33 481 680 254 info-fr@enzolifesciences.com

Germany

Enzo Life Sciences GmbH Basler Strasse 57a DE-79540 Lörrach Germany

Ph: +49 7621 5500 526 Fax: +49 7621 5500 527 info-de@enzolifesciences.com

Netherlands

Enzo Life Sciences BVBA Postbus 47 NL-4940 AA Raamsdonksveer Netherlands

Ph: +32 3 466 0420 Fax: +32 3 808 7033 info-nl@enzolifesciences.com

UK & Ireland

Enzo Life Sciences (UK) Ltd.
1 Colleton Crescent
Exeter EX2 4DG
Ph: 0845 601 1488 (UK customers)

Ph: +44 1392 825900 Fax: +44 1392 825910 info-uk@enzolifesciences.com

For local distributors and detailed product information visit us online: www.enzolifesciences.com

Put our experience to work for you!